Low Pressure











Robust design with small dimensions. Series 1100 is used mainly for applications in the area of compressed air and liquids. Optimally suited to smaller pneumatic systems and to compressed air tools with a consumption of up to 900 litres per minute. Coupling systems with two-hand operation, i.e. both hands are required when connect/disconnect.

Series 1100 with additional end connections available on request.

Dust Protections (P. 250) for Coupling Part.-No. 2315-QC for Plug Part.-No. 125-QC

Working Temperature* -20°C up to +100°C (NBR) depending on the medium.

* For temperatures below -20°C and over +100°C and depending on the medium, other seal variants (FKM, EPDM, FFKM) are



Working Pressure**

30 bar

** maximum static working pressure with design factor 4 to 1. 20 bar

Material

Coupling: Brass nickel plated and chrome plated

Plug: Steel zinc plated Seals: NBR

Coupling: Brass nickel plated and chrome plated

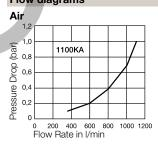
Plug: Brass nickel plated and

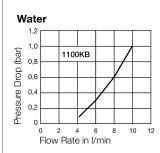
chrome plated Seals: NBR

Interchangeability (KA only)

Tema Design

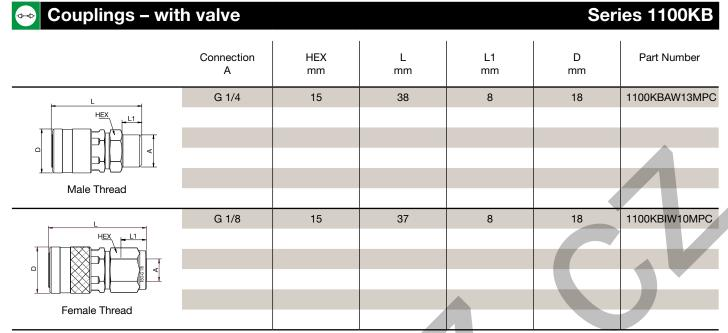
Flow diagrams





Couplings – with valve Series 1100K/						ies 1100KA
	Connection A	HEX mm	L mm	L1 mm	D mm	Part Number
	G 1/4	15	37	8	18	1100KAAW13MPC
H <u>EX</u>						
Male Thread						
L L	G 1/8	15	38	8	18	1100KAIW10MPC
HEX - L1 -						
Female Thread						

→ Plugs – without			Seri	es 1100KA		
	Connection A	HEX mm	L mm	L1 mm	D mm	Part Number
	G 1/8	12	27	7,5		1100SFAW10SXZ
HEX L1						
Male Thread						
L	G 1/8	12	27	7		1100SFIW10SXZ
HEX L1						
Female Thread						
	5 mm		33	16		1100SFTF05SXZ
<u>L</u>	6 mm		33	16		1100SFTF06SXZ
Hose Barb						
103e Dalu						



Plugs – with val	ve				Seri	ies 1100KB
	Connection A	HEX mm	L mm	L1 mm	D mm	Part Number
L	G 1/8	15	36	8		1100SBIW10MPC
HEX L1						
Comple Thread						
Female Thread						

Cross-Reference-List

Connection	Thread	Rectus Part Number old	Tema Part Number old	Part Number new	Page
Couplings - w	ith valve			,	
Male Thread	G 1/4	-	1100 A	1100KAAW13MPC	39
emale Thread	G 1/8	-	1100	1100KAIW10MPC	39
Plugs – withou	ıt valve				
Male Thread	G 1/8	-	11110-QC	1100SFAW10SXZ	39
emale Thread	G 1/8	-	11410	1100SFIW10SXZ	39
lose Barb	5 mm	-	11005-QC	1100SFTF05SXZ	39
	6 mm	-	11006-QC	1100SFTF06SXZ	39
_					
⊸ Couplings – w	ith valve				
Male Thread	G 1/4	·	1100 NA	1100KBAW13MPC	40
emale Thread	G 1/8	-	1100 N	1100KBIW10MPC	40
→ Plugs – with va	alve				
emale Thread	G 1/8	-	11410 MN	1100SBIW10MPC	40